



ZONE 1 - VILLAGE CENTRE - PLOT A



SOUTH WEST INTERNAL ELEVATION

SELF FINISH RENDER TO SELECTED COLOUR FINISH

METAL CLADDING PANEL TO SELECTED COLOUR FINISH

FRAMED DOUBLE GLAZED WINDOWS UNIT TO

METAL LOUVRED ACCESS DOOR TO SELECTED

SELECTED COLOUR

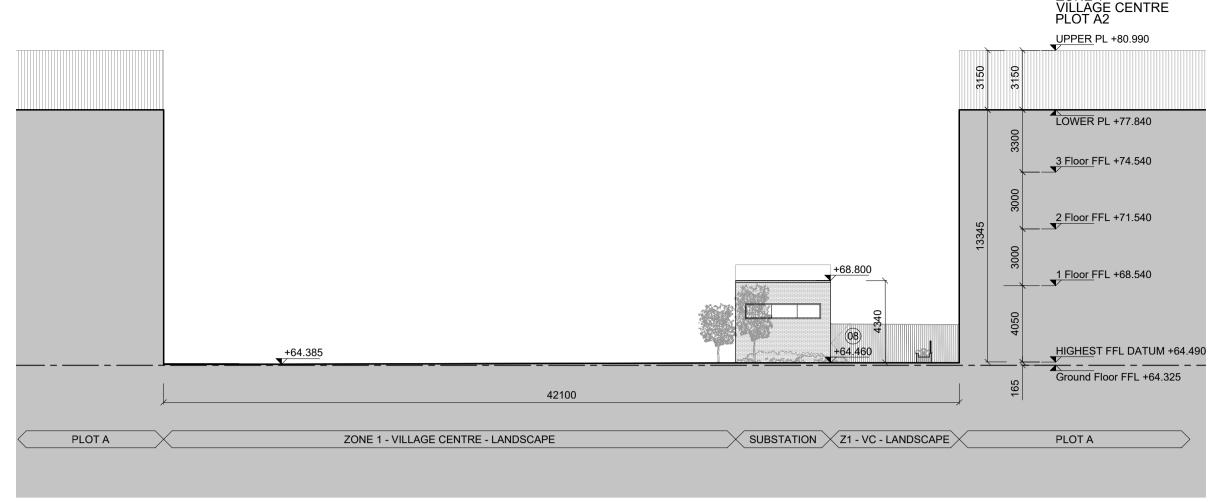
PLOT A

EAST INTERNAL ELEVATION

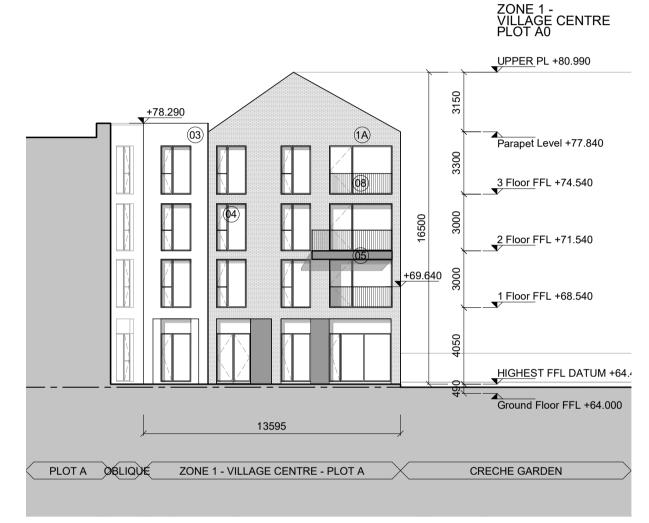


TO SELECTED COLOUR FINISH

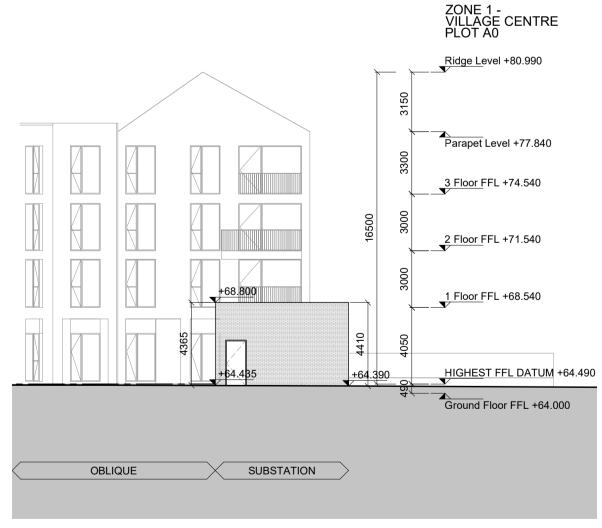
METAL OPEN TREAD STAIR TO SELECTED COLOUR FINISH











6 WEST INTERNAL ELEVATION

NOTES / LEGEND									
(1A)	DARK TONED BRICKWORK	<b>(07)</b>	METAL GATE TO SELECTED COLOUR FINISH	GENERAL NOTES:					
(1B)	MID TONED BRICKWORK	<u>(08)</u>	METAL RAILING TO SELECTED COLOUR FINISH	<ul> <li>DRAWING TO BE READ IN CONJUNCTION WITH ALL OTHER DRAWINGS AND REPORTS PREPARED BY MOLA AND DESIGN TEAM MEMBERS.</li> </ul>					
(1C)	LIGHT TONED BRICKWORK	<u>09</u>	PERFORATED METAL BALUSTRADE/SCREEN TO SELECTED COLOUR FINISH	<ul> <li>THE DIMENSION / BUILDING HEIGHT IS TAKEN FROM A DATUM AT THE HIGH POINT ON THE STREET. THIS IS WITHIN THE MAXIMUM PERMISSIBLE BUILDING</li> </ul>					
(02)	PATTERNED BRICK TO MATCH ADJACENT BRICK COLOUR	(10)	METAL DOOR TO SELECTED COLOUR FINISH	HEIGHT OF 18M (VILLAGE CENTRE) AND 16M (RES 2 / RES 3) IN ACCORDANCE					

OBLIQUE

WITH SECTION 2.9 AND TABLE 2.11 OF THE CHERRYWOOD SDZ.

FRAMED GLAZED DOOR TO SELECTED COLOUR FINISH

SINGLE GLAZED BALCONY WIND SCREEN

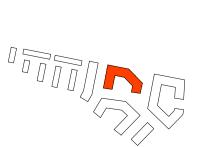
PERFORATED METAL MESH WITH STAGGERED VERTICAL MULLIONS

WITH SECTION 2.9 AND TABLE 2.11 OF THE CHERRYWOOD SDZ.

REFER TO ARCHITECTS ELEVATION DRAWINGS FOR DETAILED SCOPE OF PROPOSED MATERIALS.

REFER TO 'ARCHITECTS DESIGN REPORT' FOR FURTHER INFORMATION ON PROPOSED MATERIALS.

REFER TO ARCHITECTS ELEVATION DRAWINGS FOR DETAILED SCOPE OF PROPOSED MATERIALS.
 REFER TO 'ARCHITECTS DESIGN REPORT' FOR FURTHER INFORMATION ON PROPOSED MATERIALS.
 LANDSCAPING SHOWN IS INDICATIVE. REFER TO LANDSCAPE ARCHITECTS DRAWINGS FOR DETAILED INFORMATION.



Key Plan:

Rev:	Date:	Description:	By:
P-01	25/03/2022	ISSUED FOR PLANNING	MOL
I I			
			i
			1
			i
			-

2 Donnybrook Road,
Donnybrook,
Dublin 4, Ireland
Telephone +353 1 218 3900
www.molaarchitecture.com

**KEY PLAN** 

Notes
Do not scale.
Use figured dimensions only.
This drawing is to be read in conjunction with all relevant specifications and drawings.
All dimensions to be checked on site.

In the event of any discrepancies between drawings, the contractor is to inform the Architect immediately.

© COPYRIGHT This drawing or design may not be reproduced without permission

	,						
	PLANNING						
Clien	1 CARRICKMINES LAND LIMITED						
Proje	PRIORSLAND CHERRYWOOD SHD						
Draw	ng:						
	PLOT A: PROPOSED INTERNAL ELEVATIONS						
Date:	Scale: Int. Job No:						

18029

P-01

Status: Revision:

MARCH 2022 1:200 @A1

PLD18-MOLA-A-XX-DR-A-40-A401